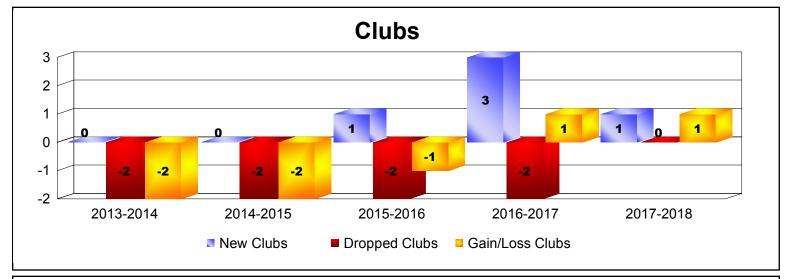
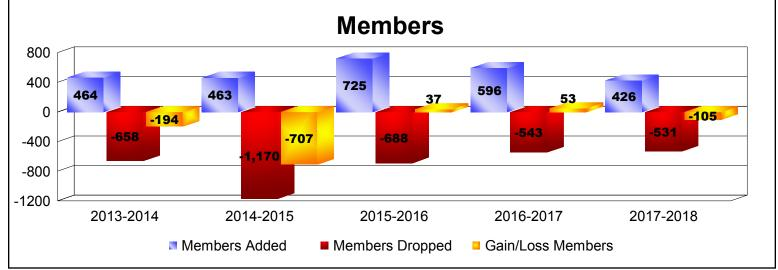
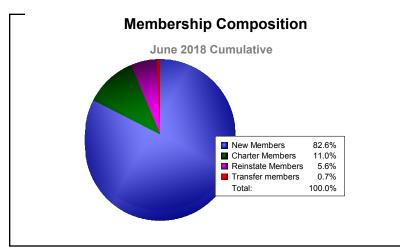
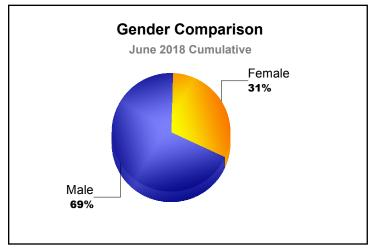
District 300 G1 As of June 2018 Cumulative

Year	New Clubs	Dropped Clubs	Gain/ Loss Clubs	New Members	Charter Members	Reinstate Members	Transfer Members	Total Member Added	Total Members Dropped	Gain/ Loss Members
2013-2014	0	-2	-2	410	3	44	7	464	-658	-194
2014-2015	0	-2	-2	385	7	57	14	463	-1170	-707
2015-2016	1	-2	-1	668	28	23	6	725	-688	37
2016-2017	3	-2	1	448	100	35	13	596	-543	53
2017-2018	1	0	1	352	47	24	3	426	-531	-105
Average	1	-2	-1	453	37	37	9	535	-718	-183









MBR0065 Page 1 of 1 8/27/2018 9:24:07AM